
## **PMEX UPDATE**





The scrip is trading above its 200DMA. The RSI resides at 47.

多語	GOLD			BUY	
106 869.9 FARROLD	GOLD	RISK	Entry Stoplo	Stoploss	Take Profit
eree.	1,949.05	0.05%	1947 - 1948	1,939.0	1956.1 - 1963.35

If price break below 1943 level, then it would be anticipated to drop even further for a correction on shorter time frame

PLATIN	DI ATINI INA		BUY				
	PLATINUIV	RISK	Entry	Stoploss	Take Profit		
	937.1	0.03%	930-931	923.41	943.3 - 955.66		

The price is reacting to 50DMA resitance and 200MA on 4H, its better to wait for a candle close above these levels to further buy.

	COPPER	MEDICAL	BUY				
	COPPER	RISK	Entry	Stoploss	Take Profit		
	3.81	-0.13%	3.785 - 3.79	3.76	3.82 - 3.85		

Copper is reacting to 50DMA resitance and 200MA on 4H, its better to wait for a candle close above these levels to further buy.

	DOW	MINIO		BUY	
	DOW	RISK	Entry	Stoploss	Take Profit
	34,560	0.11%	34500 - 34520	34,359	34700 - 34800

Dow is currently at an uncertain level with a bullish anticipation



The scrip is trading above its 200DMA. The RSI resides at 48

	GAS	01110		SELL		
	GAS	RISK	Entry	Stoploss	Take Profit	
	2.47	-0.72%	2.494 - 2.487	2.53	2.456 - 2.423	

Price has reached at its Daily support, but the trend is bearish, sell through confirmation

	SILVER	Malen		BUY			
LegsFine	SILVER	RISK	Entry	Stoploss	Take Profit		
1 OUNCE	24.35	-0.18%	24.15 - 24.2	23.94	24.4 - 24.5		

It is recommended to wait on this scrip because it has arrived at a very risky level for buy, as it has arrived at a strong 4H supply. If price close below 24.3 level, then it is expected to further drop



The price has reached a weak 4 hourly sell level, although the anticipation is that it will break this level, but still it might be risky to start buying at this level.




S&P is demonstrating a strong bullish momentum

<sup>\*</sup> The risk meter is the graphical representation of the probability of the success of the trading signal.

### PMEX UPDATE





Nasdag has recently crossed its 50DMA resistance and is anticipated to further rally

EUR-USD	9131(8)	BUY				
EUK-USD	RISK	Entry	Stoploss	Take Profit		
1.0868	0.08%	1.085 - 1.086	1.0822	1.088 - 1.09		

Price is reaching its 50MA and trendline resistance on 4 hourly, but the overall momentum seems to be bullish.

9000	USD-JPY	01000		SELL		
	ו אנ-ענט	RISK	Entry	Stoploss	Take Profit	
	145.16	0.23%	145.5 - 145.4	145.97	144.54 - 144.11	

The price has reached its Weekly Supply level and a strong correction is anticipated, whereas while looking at the trend of this pair, it is consolidating. HENCE IT IS VERY RISKY TO TRADE

	GBP-USD	MISCA		BUY	
	GBP-03D	RISK	Entry	Stoploss	Take Profit
	1.2718	-0.06%	1.27 - 1.271	1.2663	1.274 - 1.277

The pair is range bound with contracted price action hence it is risky to trade this pair at the moment.

### **Major Headlines**

Oil down on weak economic data, US Federal Reserve chief's Indexes end sharply higher; AI chip maker Nvidia jumps again EUR/USD Price Analysis: Euro fades bounce off 1.0800 key speech in spotlight

economic data from key economies and as investors await a for cues on interest rates. Brent crude fell 26 cents, or 0.3%, to \$82.95 a barrel by 0359 GMT, while U.S. West Texas Intermediate crude dropped 30 cents,, see more...

Gold prices hit 2-week high as weak PMIs dent dollar, yields

Gold prices rose to a two-week high on Thursday as weakerthan-expected U.S. business activity data spurred bets that the The USD/JPY pair regains positive traction during the Asian GBP/USD extends its losses and trades lower around 1.2710 Federal Reserve will have limited headroom to keep raising interest rates. Prices were up for a fifth straight session, recovering further from a five-month low hit earlier see more...

after the bell

Oil prices eased in early trade on Thursday amid disappointing U.S. stocks ended sharply higher on Wednesday as shares of Nvidia (NASDAQ:NVDA) gained ahead of quarterly results from speech by U.S. Federal Reserve Chair Jerome Powell on Friday the company whose chips are widely used for artificial intelligence (AI) computing. Shares of Nvidia, which reported results after the closing bell, jumped 9%, extending a gain of 3.2% during the regular session. see more...

> USD/JPY climbs further beyond 145.00 mark, fresh daily peak GBP/USD extends the downside toward 1.2700, focus on Fed amid positive risk tone

> session on Thursday and snaps a two-day losing streak to a one-and-half-week low, around mid-144.00s touched the downward pressure due to downbeat preliminary PMI data previous day. Spot prices currently trade just above see more...

support as markets brace for Jackson Hole

EUR/USD retreats from intraday high to 1.0860 as it pares the previous day's corrective bounce off a 2.5-month low early Thursday. In doing so, the major currency pair fades the previous day's rebound from the 1.0800 support confluence comprising the 200-DMA and an ascending support line from March 15. see more...

Chair Powell's speech

during the Asian session on Thursday. The pair faces released from the United Kingdom (UK) on Wednesday see more...

<sup>\*</sup> The risk meter is the graphical representation of the probability of the success of the trading signal.

# **ECONOMIC CALENDAR**

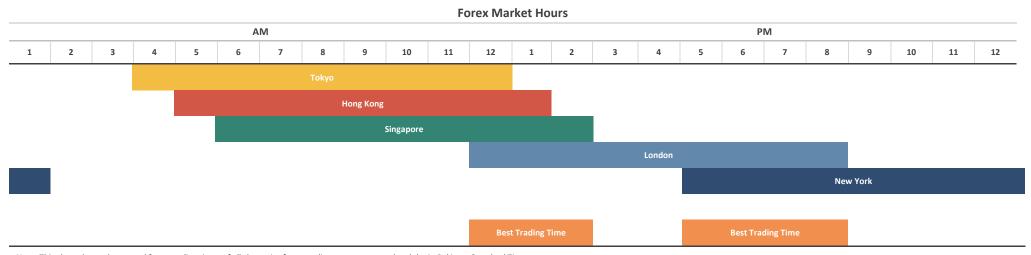


Event	Dates	Time	Currency	Importance	Actual	Forecast	Previous
Existing Home Sales (Jul)	22-Aug-23	7:00 PM	USD	High Volatility	4.07M	4.15M	4.16M
Building Permits	23-Aug-23	5:00 PM	USD	High Volatility	1.443M	1.442M	1.441M
S&P Global US Services PMI (Aug)	23-Aug-23	6:45 PM	USD	High Volatility	51.1	52.3	52.3
New Home Sales (Jul)	23-Aug-23	7:00 PM	USD	High Volatility	714K	706K	697K
Crude Oil Inventories	23-Aug-23	7:30 PM	USD	High Volatility	-6.135M	-2.299M	-5.960M
Core Durable Goods Orders (MoM) (Jul)	24-Aug-23	5:30 PM	USD	High Volatility		0.20%	0.60%
Initial Jobless Claims	24-Aug-23	5:30 PM	USD	High Volatility		240K	239K
Fed Chair Powell Speaks	25-Aug-23	7:05 PM	USD	High Volatility			

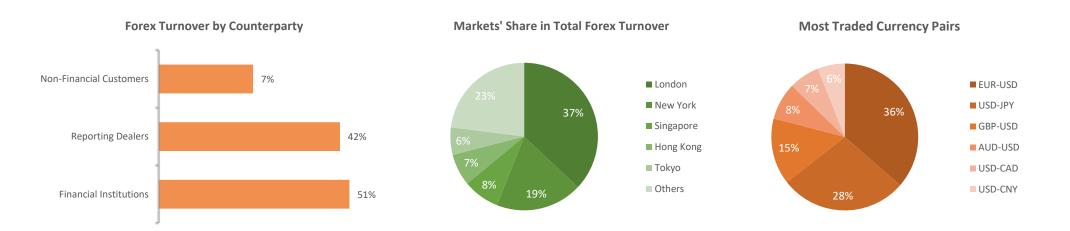
Source: Investing.com

## **FOREX MARKETS' STATISTICS**





Note: This chart shows the normal forex trading times of all the major forex trading centers across the globe in Pakistan Standard Time.



Sources: ACPL Research, Forexmarkethours, Dailyfx, Ig

## **DISCLAIMER**

This report has been prepared by Abbasi and Company (Private) Limited and is provided for information purposes only. Abbasi and Company (Private) Limited (ACPL) is engaged in brokerage business of commodities futures in Pakistan and to provide the trading/ execution facility on Pakistan Mercantile Exchange (PMEX). There is risk of loss in trading in derivatives (futures). The author, directors and other employees of Abbasi and Company (Private) Limited and its affiliates cannot be held responsible for any loss in trading. Futures; futures on margin carries a high level of risk and may not be suitable for all investors. The high degree of leverage can work against the investor/ traders. Before deciding to invest in Commodity derivatives, you should carefully consider your investment objectives, level of experience, and risk appetite. The possibility exists that you could sustain a loss of some or all of your initial investment and therefore you should not invest money that you cannot afford to lose. You should be aware of all the risks associated with futures trading in commodities and other financial products. We take no responsibility for any loss made in investment on any instruments through us. In any event Abbasi and Company (Private) Limited, its affiliates, agents will not be liable to anyone for any loss made or action taken for investment/ trading. Abbasi and Company (Private) Limited, its affiliates, directors and employees cannot be held responsible for any loss in trading due to any problem in connectivity; failure of system; technical problem in the software or any other reason whatever.

All the reports/ recommendations/ trading calls/ opinions are advisory in nature and contains the opinions of the author, which are not to be construed as investment advices. The author, directors and other employees of Abbasi and Company (Private) Limited and its affiliates cannot be held responsible for the accuracy of the information presented herein or for the results of the positions taken based on the opinion

Derivatives trading involve substantial risk. The valuation of the underlying may fluctuate, and as a result, clients may lose their entire original investment. In no event should the content of this research report be construed as an express or an implied promise, guarantee or implication by, or from, Abbasi and Company (Private) Limited that you will profit or that losses can, or will be, limited in any manner whatsoever. Past results are no indication of future performance. The information provided in this report is intended solely for informative purposes and is obtained from sources believed to be reliable. Information is in no way guaranteed. No guarantee of any kind is implied or possible where projections of future conditions are attempted. Investments in securities market are subject to market risks, read all the related documents carefully before investing.

All rights reserved by Abbasi and Company (Private) Limited. This report or any portion hereof may not be reproduced, distributed, or published by any person for any purpose whatsoever. Nor can it be sent to a third party without prior consent of Abbasi and Company (Private) Limited. Action could be taken for unauthorized reproduction, distribution, or publication.

The research analyst, primarily involved in the preparation of this report, certifies that (1) the views expressed in this report accurately reflect his/her personal views about the subject commodity/index /currency pair and (2) no part of his/her compensation was, is or will be directly or indirectly related to the specific recommendations or views expressed in this report.

#### DISCLOSURE

Following exchange rates are used to convert investment and profit values:

- USD/PKR: 299.64
- JPY/PKR: 2.06

To arrive at our Target Price, Abbasi & Company (Private) Limited uses following methods:

- Technical Analysis
- Fundamental Analysis

Furthermore, profit and returns are inclusive of all expenses including PMEX Fee, ACPL Fee & Sales Tax

#### RESEARCH DISSEMINATION POLICY

Abbasi & Company (Private) Limited endeavors to make all reasonable efforts to disseminate research to all eligible clients in a timely manner through either physical or electronic distribution such as email, fax mail etc. Nevertheless, all clients may not receive the material at the same time.

#### PREPARED BY

Haroon Abdul Razzaq Phone: (+92) 42 38302028 Ext: 116

Email: haroon@abbasiandcompany.com

#### RESEARCH DEPARTMENT

6 - Shadman, Lahore Phone: (+92) 42 38302028; Ext: 116, 117 Email: research@abbasiandcompany.com web: www.abbasiandcompany.com

#### **HEAD OFFICE**

6 - Shadman, Lahore Phone: (+92) 42 38302028 Email: support@abbasiandcompany.com web: www.abbasiandcompany.com